

BROMIC **SMART-HEAT™**

Bromic offers a heating solution for any space with options for electric, gas and portable outdoor heating. All Bromic outdoor heaters are designed and engineered in-house and are constructed from premium materials to create products that strike the perfect balance between performance, reliability and beauty.

ECLIPSE SMART-HEAT™ ELECTRIC

Re-imagine the outdoors with our Eclipse Smart-Heat[™] series.

Available in seven unique designs, the Bromic Eclipse series adds style, warmth and light to design-focused outdoor spaces.



ECLIPSE SMART-HEAT™ ELECTRIC PORTABLE

Add warmth and comfort to outdoor spaces while striking the perfect balance between ambiance, style, and functionality with our Eclipse Smart-Heat™ Electric Portable Heater.





ECLIPSE **SMART-HEAT**TM **ELECTRIC**

Dim the lights and turn up the heat with our

Eclipse Smart-Heat™ Electric heater. Available in

six unique mounting options, the new

Bromic Eclipse Smart-Heat™ Electric series bring

comfort, light and style to commercial and

residential outdoor spaces.







PLATINUM SMART-HEAT™ ELECTRIC



heater is specifically suited for low-clearance and design-focused spaces. This slim-line, stainless-steel unit spreads comfort evenly, all while minimizing light emission and blending seamlessly into the background with our recess mounting solutions. The Platinum Electric range is also available in a marine-grade 316 stainless steel for extra longevity in coastal and marine environments.





PLATINUM SMART-HEAT[™] GAS




The Platinum Smart-Heat™ Gas heater series spreads heat and comfort evenly in all areas, with a soft and soothing red glow. Buil with pure premium materials and designed with elegance, there is no compromise on performance, reliability and beauty.




TUNGSTEN SMART-HEAT™ ELECTRIC

Our Tungsten Smart-Heat™ Electric series offers high performance radiant heating for outdoor and semi-enclosed spaces alike, with an industrial design style. It also boasts a high-temperature coating to suit all environments. With a stainless-steel construction, its durable element will emit a soft red glow to create a warm ambiance in your space.



TUNGSTEN SMART-HEAT™ GAS



Our Tungsten Smart-Heat™ Gas heater has a durable, soft flowing curved facia and engineered body, which produces formidable heat to create a truly comfortable outdoor space. Its easy pivot arm allows for greater positioning and directional heat control. This heater also has a range of accessories available to provide versatility in mounting & controller options.





TUNGSTEN **SMART-HEAT™ PORTABLE**

Its neutral black finish and award-winning design make it a piece of modern art. The Tungsten Smart-Heat™ Portable heater offers efficient directional heat and is a versatile heating solution for any outdoor setting. Its modular construction with built-in wheels allows for easy maneuverability throughout tighter spaces.

AFFINITY CONTROLS COLLECTION

TAP INTO COMFORT

Bromic's best in class controls have arrived with our Affinity Smart-Heat™ Collection. These wifi and bluetooth enabled controllers offer more available heater channels than ever, and pair seamlessly to our state of the art app where users have complete, customizable control over their comfort.

THE AFFINITY DIFFERENCE



- WiFi & Bluetooth pairing
- Complete control of heat output with On/Off and Dimming functionality
- Multi-heater management of unlimited connected controllers
- Create heater grouping within zones
- Timer & schedule settings
- Voice control integration with Amazon Alexa & Google Home
- Manage multiple sites from one app
- Admin control with multi-user management
- Option for Ethernet control or management system integration













Affinity Smart-Heat On/Off Series

- Available in 1, 2 and 5 channel output options
- Compatible with Platinum and Tungsten Collection gas or electric heaters
- Enables turning connected Bromic Heaters on or off
- Full power capacity

Control Options:

• Each channel input controls up to 6000W of power or ten gas heaters

Affinity Dimmer Series

Affinity Eclipse Series

(COMING SPRING 2025)

Features:

- Available in 1 and 2 channel output options 5 channel coming 2025
- Suitable for Bromic's Platinum and Tungsten Collection Electric heaters
- Each channel input controls up to 6000W of power

Control Options:

- Precise adjustment of heat output
- Adjustments down to 1% increments

Features:

- Available in 1 and 5 channel output options coming Spring 2025
- Compatible with Eclipse Electric heater
- Control via the Bromic Heating app

Control Options:

- On/Off control over heat and incremental control over LED light for 1 channel
- Incremental control over heat and LED light for 5 channel

ECLIPSE **SMART-HEAT™ ELECTRIC PORTABLE**

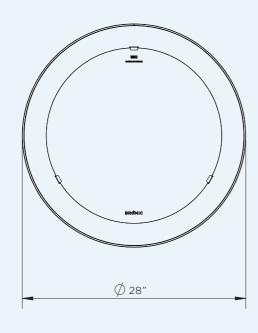
PRODUCT CODE	BH0820001-1
FUEL TYPE	ELECTRIC (2900W)
COLOR	MATTE BLACK
MATERIAL (HEATER HEAD)	PREMIUM COATED 304 STAINLESS STEEL
MATERIAL (FREESTANDING FRAME)	PREMIUM, DOUBLE COATED STEEL
HEAT AREA	121FT ²
LED COLOR	WARM WHITE - DIMMABLE
LED TEMPERATURE	3000K
LED LUMENS	216.6
RATED CURRENT & VOLTAGE	11.4 A (220V) / 11.8 A (230V) / 12.1 A (240V)
MINIMUM FLOOR CLEARANCE	79"
MOUNTING OPTIONS	
FREESTANDING	✓

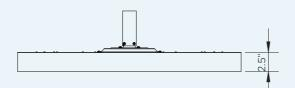
CONTROL OPTIONS

AFFINITY ECLIPSE PORTABLE CONTROLLER	✓
PRODUCT CODE	BH8380061

Measurements displayed within this catalog are minimum requirements for installation. Bromic takes no responsibility for incorrect or non-compliant installations. All measurements in this catalog are displayed in inches.

PRODUCT MEASUREMENTS

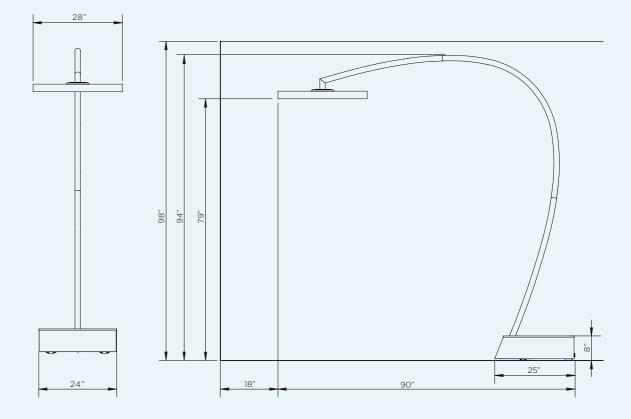




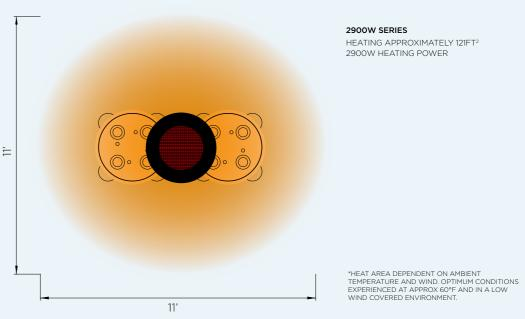
FREESTANDING

FRONT VIEW

CEILING & WALL CLEARANCE



HEAT AREA



ECLIPSE **SMART-HEAT™ ELECTRIC PENDANT**

MODE

PRODUCT CODE	BH0920001-1
FUEL TYPE	ELECTRIC (2900W)
COLOR	MATTE BLACK
MATERIAL (HEATER HEAD)	PREMIUM COATED 304 STAINLESS STEEL
MATERIAL (MOUNTING ARMS)	PREMIUM, DOUBLE COATED STEEL
HEAT AREA	121FT ²
LED COLOR	WARM WHITE - DIMMABLE
LED TEMPERATURE	3000K
LED LUMENS	216.6
RATED CURRENT & VOLTAGE	11.4 A (220V) / 11.8 A (230V) / 12.1 A (240V)
MINIMUM FLOOR CLEARANCE	CEILING 96" WALL 96"

MOUNTING OPTIONS

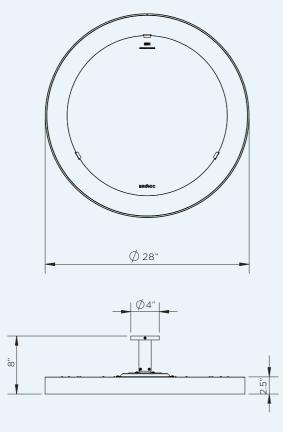
WALL MOUNT	BH3230006 (OPTIONAL)
8" STRAIGHT CEILING MOUNT POLE	BH3230001 (OPTIONAL)
24" STRAIGHT CEILING MOUNT POLE	BH3230002 (OPTIONAL)
24" TWIN STRAIGHT CEILING MOUNT POLE	INCLUDED
24" CURVED CEILING MOUNT POLE	BH3230004 (OPTIONAL)
48" STRAIGHT CEILING MOUNT POLE	BH3230005 (OPTIONAL)

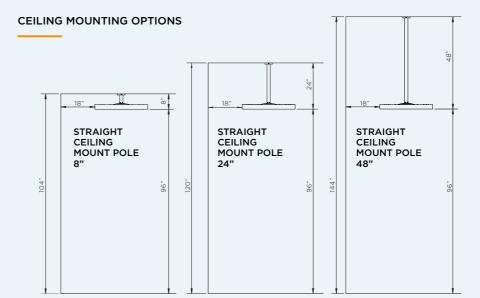
CONTROL OPTIONS	1 CHANNEL	5 CHANNEL
AFFINITY ECLIPSE CONTROLLER	✓	✓
PRODUCT CODE	BH8380051	BH8380055

Measurements displayed within this catalog are minimum requirements for installation. Bromic takes no responsibility for incorrect or non-compliant installations.

All measurements in this catalog are displayed in inches.

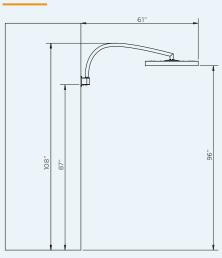
PRODUCT MEASUREMENTS



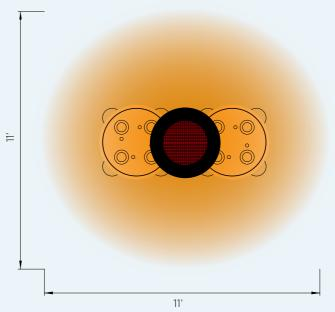


CURVED CEILING MOUNT POLE 24" TWIN STRAIGHT CEILING MOUNT POLE 24"

WALL MOUNTING



HEAT AREA



2900W SERIES

HEATING APPROXIMATELY 121FT² 2900W HEATING POWER

*HEAT AREA DEPENDENT ON AMBIENT TEMPERATURE AND WIND. OPTIMUM CONDITIONS EXPERIENCED AT APPROX 60°F AND IN A LOW WIND COVERED ENVIRONMENT.

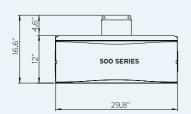
PLATINUM **SMART-HEAT™ GAS**

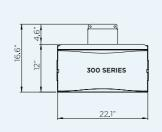
MODEL NUMBER	300 SERIE	:S	500 SERI	ES
PRODUCT CODE	BH0110002	2-1 BH0110001-1	BH011000)4-1 BH0110003-1
FUEL TYPE	LPG	NG	LPG	NG
COLOR	BLACK	STAINLESS	BLACK	STAINLESS
HEAT AREA	160FT ²		215FT ²	
RATED CURRENT	110 V/2A		110 V/2A	
OUTPUT	23,600 BT	U	39,800 B	TU
MINIMUM FLOOR CLEARANCE	96"		96"	
MOUNTING OPTIONS				
CEILING MOUNT	✓		✓	
WALL MOUNT	✓		✓	
RECESSED FLUSH MOUNT	-		-	
CEILING POLE MOUNT	✓		✓	
FREESTANDING	-		-	
CONTROL OPTIONS	1 CHANNE	EL 2 CHA	NNEL	5 CHANNEL
AFFINITY ON/OFF CONTROLLER	✓	✓		✓
PRODUCT CODE	BH313005	51 BH313	0052	BH3130053

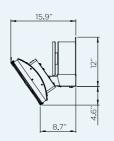
Measurements displayed within this catalog are minimum requirements for installation. Bromic takes no responsibility for incorrect or non-compliant installations.

All measurements in this catalog are displayed in inches.

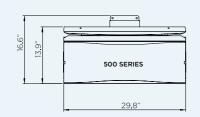
PRODUCT MEASUREMENTS

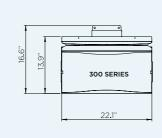


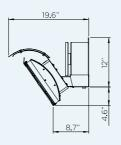




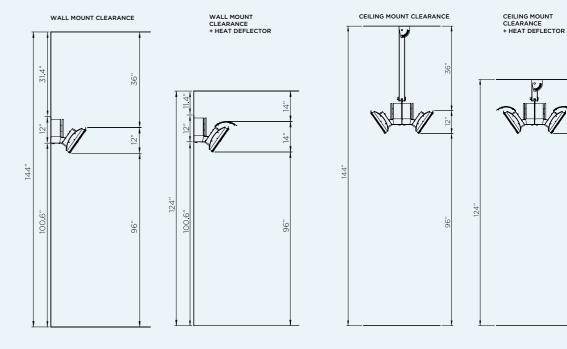
PRODUCT MEASUREMENTS
WITH HEAT DEFLECTOR



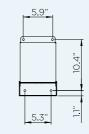




CEILING & WALL MOUNT CLEARANCE

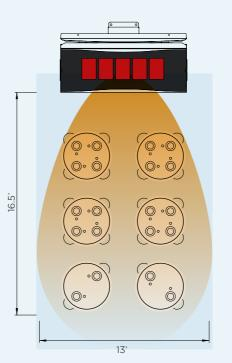


WALL BRACKET



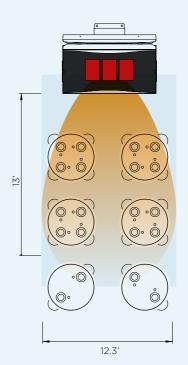
HEAT AREA

500 SERIES



HEATING APPROXIMATELY 215FT² 39,800 BTU HEATING POWER

300 SERIES



*HEAT AREA DEPENDENT ON AMBIENT TEMPERATURE AND WIND. OPTIMUM CONDITIONS EXPERIENCED AT APPROX 60°F AND IN A LOW WIND COVERED ENVIRONMENT.

HEATING APPROXIMATELY 160FT² 23,600 BTU HEATING POWER

PLATINUM **SMART-HEAT™ ELECTRIC**

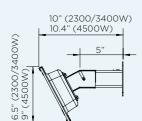
MODEL NUMBER	2300W SERIES	3400W SERIES	4500W SERIES
PRODUCT CODES PLATINUM ELECTRIC	BH0320003 BH0320007 BH0320019 BH0320020	BH0320005 BH0320008 BH0320021 BH0320022	BH3622000 BH3622004 BH3622001 BH3622005
PRODUCT CODES PLATINUM ELECTRIC MARINE	BH0320015 BH0320017 BH0320023 BH0320024	BH0320016 BH0320018 BH0320025 BH0320026	BH3622002 BH3622006 BH3622003 BH3622007
FUEL TYPE	ELECTRIC	ELECTRIC	ELECTRIC
COLOR	BLACK WHITE	BLACK WHITE	BLACK WHITE
HEAT AREA	65FT ²	108FT ²	143FT ²
RATED CURRENT*	220 - 240V/9.6A 208V/11.1A	220 - 240V/14.2A 208V/16.3A	220 - 240V/18.8A 208V/21.6A
MINIMUM FLOOR CLEARANCE	WALL 72" CEILING 96"	WALL 72" CEILING 96"	WALL 72" CEILING 96"
MOUNTING OPTIONS			
CEILING MOUNT	INCLUDED	INCLUDED	INCLUDED
WALL MOUNT	INCLUDED	INCLUDED	INCLUDED
RECESS KIT FLUSH MOUNT	✓	✓	✓
CEILING RECESS KIT PRODUCT CODES	BH3130017	BH3130027	BH3623000
NEW RECESS KIT LOW CLEARANCE	✓	✓	✓
LOW CLEARANCE RECESS KIT PRODUCT CODES	BH3623009	BH3623008	BH3623012
CEILING POLE EXTENSION	✓	✓	✓
CEILING POLE (2') PRODUCT CODE	BH3130023-1	BH3130023-1	BH3623020
CEILING POLE (4') PRODUCT CODE	BH3130024-1	BH3130024-1	BH3623021
FREESTANDING	-	-	-

CONTROL OPTIONS	1 CHANNEL	2 CHANNEL	5 CHANNEL
AFFINITY ON/OFF CONTROLLER	✓	✓	✓
PRODUCT CODE	BH3130051	BH3130052	BH3130053
AFFINITY DIMMER CONTROLLER	✓	✓	✓
PRODUCT CODE	BH3130061	BH3130062	BH3130063

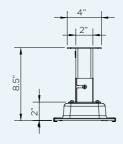
^{*}Available in 208V and 220-240V configurations.

Measurements displayed within this document are for reference only, for complete requirements see the installation/user manual. Bromic takes no responsibility for incorrect or non-compliant installations. All measurement in this document are displayed in inches.

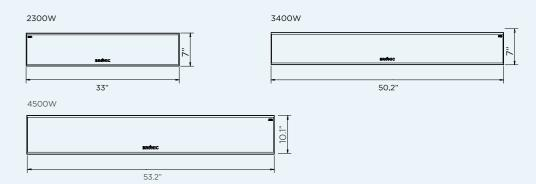
WALL BRACKET (INCLUDED)



CEILING BRACKET (INCLUDED)



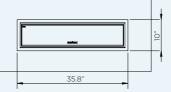
PRODUCT MEASUREMENTS



CEILING RECESS KIT

(OPTIONAL)

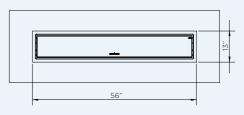
CEILING RECESS FRAME 2300W



CEILING RECESS FRAME 3400W



CEILING RECESS FRAME 4500W



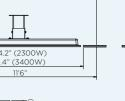
CEILING CAVITY GUIDE

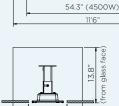
MINIMUM CAVITY SIZE FOR 2300W, 3400W & 4500W MODELS



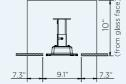
MINIMUM CAVITY OPTION 2 2300/3400W

MINIMUM CAVITY FOR 4500W



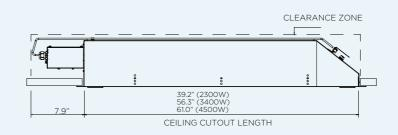


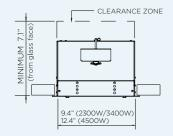




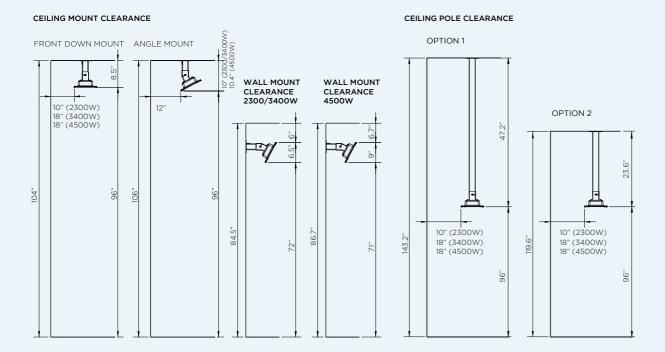


CEILING CUTOUT & CLEARANCE ZONES FOR 2300/3400/4500W



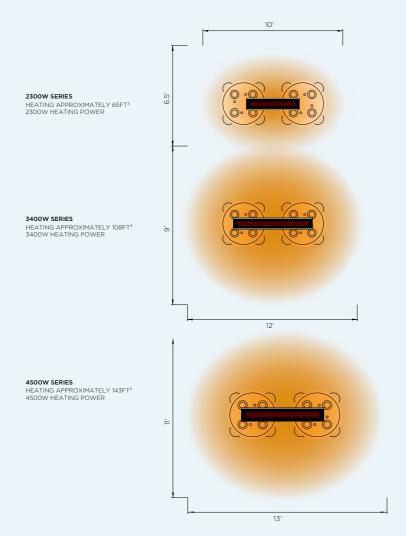


CEILING & WALL MOUNT CLEARANCE



HEAT AREA

*HEAT AREA DEPENDENT ON AMBIENT TEMPERATURE AND WIND. OPTIMUM CONDITIONS EXPERIENCED AT APPROX 60°F AND IN A LOW WIND COVERED ENVIRONMENT.





TUNGSTEN **SMART-HEAT™ GAS**

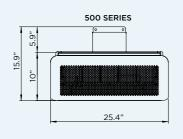
MODEL NUMBER	300 SERIES		500 SERIES	5
PRODUCT CODE	BH0210002-	1 BH0210001-1	BH0210004	-1 BH0210003-1
FUEL TYPE	LPG	NG	LPG	NG
COLOR	BLACK		BLACK	
HEAT AREA	160FT ²		215FT ²	
ELECTRICAL CONNECTION	110V/2A		110V/2A	
OUTPUT	26,000 BTU		43,000 BTU	J
MINIMUM FLOOR CLEARANCE	96"		96"	
MOUNTING OPTIONS				
CEILING MOUN	✓		✓	
WALL MOUNT	✓		✓	
RECESSED FLUSH MOUNT	-		-	
CEILING POLE MOUNT	✓		✓	
FREESTANDING	-		-	


CONTROL OPTIONS	1 CHANNEL	2 CHANNEL	5 CHANNEL	
AFFINITY ON/OFF CONTROLLER	✓	✓	✓	
PRODUCT CODE	BH3130051	BH3130052	BH3130053	

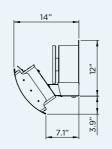
Measurements displayed within this catalog are minimum requirements for installation. Bromic takes no responsibility for incorrect or non-compliant installations.

All measurements in this catalog are displayed in inches.

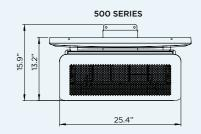
PRODUCT MEASUREMENTS

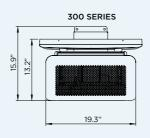


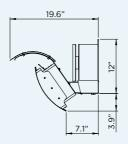




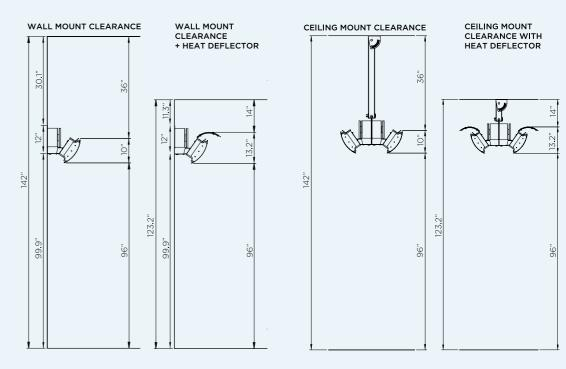
PRODUCT MEASUREMENTS WITH HEAT DEFLECTOR



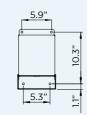




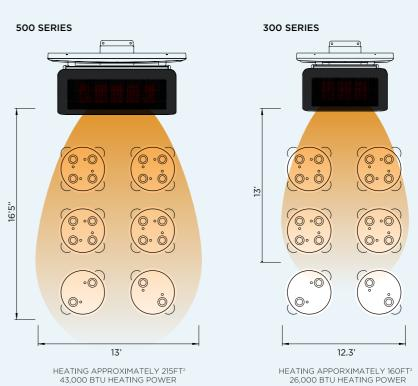
CEILING & WALL MOUNT CLEARANCE



WALL BRACKET



HEAT AREA



*HEAT AREA DEPENDENT ON AMBIENT TEMPERATURE AND WIND. OPTIMUM CONDITIONS EXPERIENCED AT APPROX 60°F AND IN A LOW WIND COVERED ENVIRONMENT.

TUNGSTEN **SMART-HEAT™ ELECTRIC**

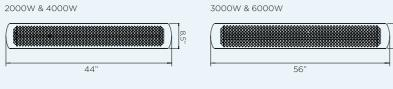
MODEL NUMBER	2000 SERIES	3000 SERIES	4000 SERIES	6000 SERIES
PRODUCT CODE	BH0420030	BH0420031	BH0420032 BH0420034 BH0420012	BH0420033 BH0420035 BH0420013
FUEL TYPE	ELECTRIC	ELECTRIC	ELECTRIC	ELECTRIC
COLOR	BLACK WHITE	BLACK WHITE	BLACK WHITE	BLACK WHITE
HEAT AREA	65FT ²	100FT ²	130FT ²	160FT ²
RATED CURRENT *	240V/8.3A 208V/9.62A 277V/7.22A	240V/12.5A 208V/14.42A 277V/10.83A	240V/16.6A 208V/19.23A 277V/14.44A	240V/25A 208V/28.85A 277V/21.66A
MINIMUM FLOOR CLEARANCE	WALL 72"	' CEILING 96"	WALL	72" CEILING 96"
MOUNTING OPTIONS				
CEILING MOUNT	✓	✓	✓	✓
CEILING RECESS KIT PRODUCT CODES	BH8180010	BH8180011	BH8180010	BH8180011
WALL MOUNT	✓	✓	✓	✓
RECESSED FLUSH MOUNT	✓	✓	✓	✓
CEILING POLE MOUNT	✓	✓	✓	✓
TUBE SUSPENSION KIT PRODUCT CODE		BH81800	012	
FREESTANDING	-	-	-	-

CONTROL OPTIONS	1 CHANNEL	2 CHANNEL	5 CHANNEL
AFFINITY ON/OFF CONTROLLER	✓	✓	✓
PRODUCT CODE	BH3130051	BH3130052	BH3130053
AFFINITY DIMMER CONTROLLER	✓	✓	✓
PRODUCT CODE	BH3130061	BH3130062	BH3130063

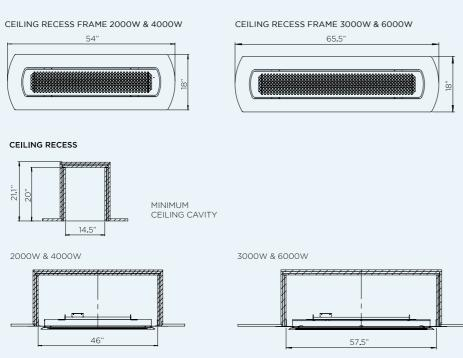
Measurements displayed within this catalog are minimum requirements for installation. Bromic takes no responsibility for incorrect or non-compliant installations. All measurements in this catalog are displayed in inches.

* Available in varying voltages: 240V, 208V and 277V

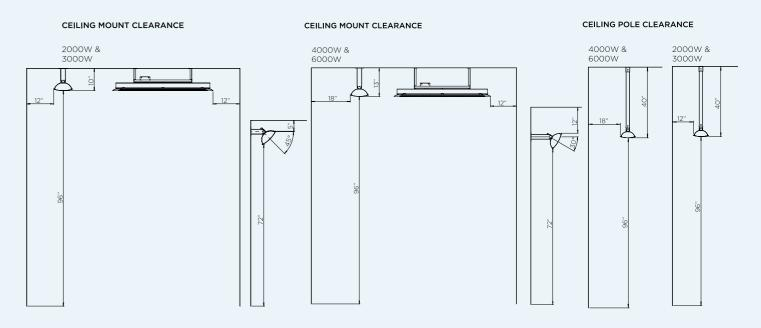
PRODUCT MEASUREMENTS

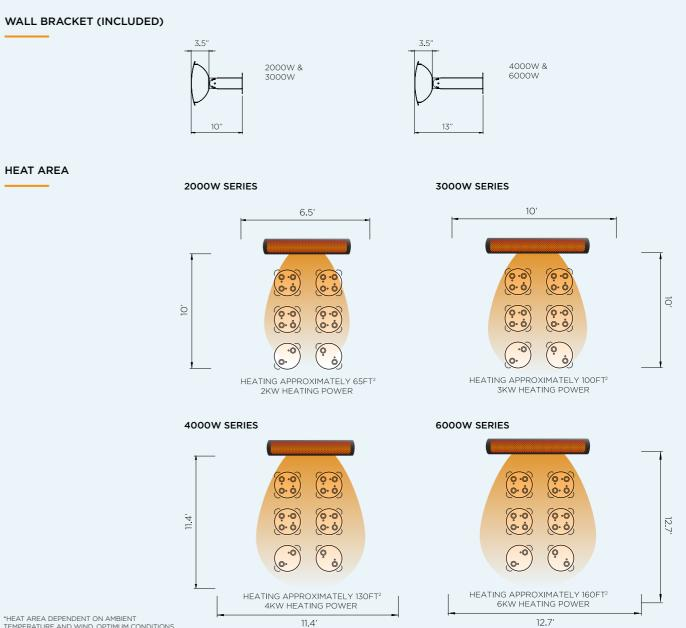


CEILING RECESS



CEILING & WALL MOUNT CLEARANCE





*HEAT AREA DEPENDENT ON AMBIENT TEMPERATURE AND WIND. OPTIMUM CONDITIONS EXPERIENCED AT APPROX 60°F AND IN A LOW WIND COVERED ENVIRONMENT.

TUNGSTEN **SMART-HEAT™ PORTABLE**

MODEL NUMBER

PRODUCT CODE	BH0510001 BH0510005
FUEL TYPE	LPG NG
COLOR	BLACK
HEAT AREA	215FT ²
RATED CURRENT	-
OUTPUT	38,500 BTU
MINIMUM CEILING CLEARANCE	36"

MOUNTING OPTIONS

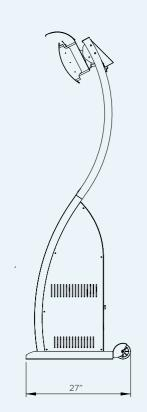
CEILING MOUNT	-
WALL MOUNT	-
RECESSED FLUSH MOUNT	-
CEILING POLE MOUNT	-
FREESTANDING	✓

ADDITIONAL OPTIONS

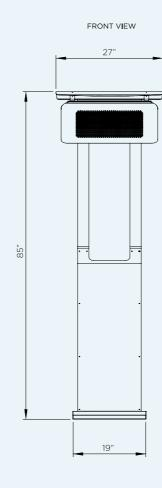
HEATER COVER PRODUCT CODE	BH3030010
HEATEN COVEN FRODUCT CODE	DHSUSUUIU

 $\label{thm:measurements} \mbox{ Measurements displayed within this catalog are minimum requirements for installation.}$ Bromic takes no responsibility for incorrect or non-compliant installations. All measurements in this catalog are displayed in inches.

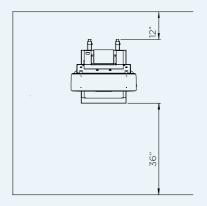
PRODUCT MEASUREMENTS

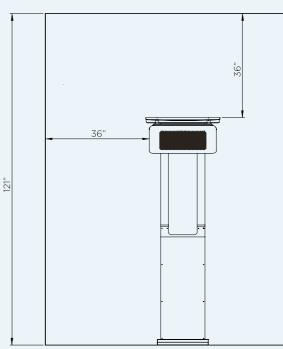


SIDE VIEW

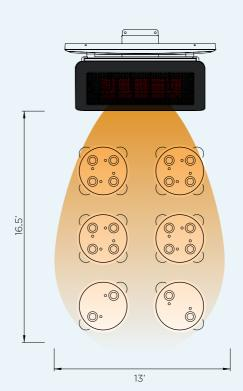


CEILING & WALL CLEARANCE





HEAT AREA



TUNGSTEN PORTABLE
HEATING APPORXIMATELY 215FT²
38,500 BTU HEATING POWER

*HEAT AREA DEPENDENT ON AMBIENT TEMPERATURE AND WIND. OPTIMUM CONDITIONS EXPERIENCED AT APPROX 60°F AND IN A LOW WIND COVERED ENVIRONMENT.



DESIGN SERVICE

As part of our complimentary service, Bromic Heating Specialists will custom design and tailor a solution to best heat your outdoor living and entertainment spaces.

Learn more about our design service bromic.com



ABOUT **BROMIC GROUP**

Bromic's reputation for industry and innovation reaches back to 1978. Initially a supplier of gas components, Bromic has since grown to become an international leader that designs, manufactures and distributes a diverse range of quality, engineered products on a global scale.

